Sustainability and the Next Phase of Business Growth



Professor Ganapati D. Yadav, NAE (US), FNAI (US), FTWAS, FNA, FASc, FNASc, FNAE, FRSC (UK), FICheme (UK), FICS, FIICHE National Science Chair (Govt. of India) Emeritus Professor of Eminence & Former Vice Chancellor INSTITUTE OF CHEMICAL TECHNOLOGY MUMBAI, India

gdyadav@gmail.com; gd.yadav@@ictmumbai.edu.in

Sustainable Chemical Logistics For Future

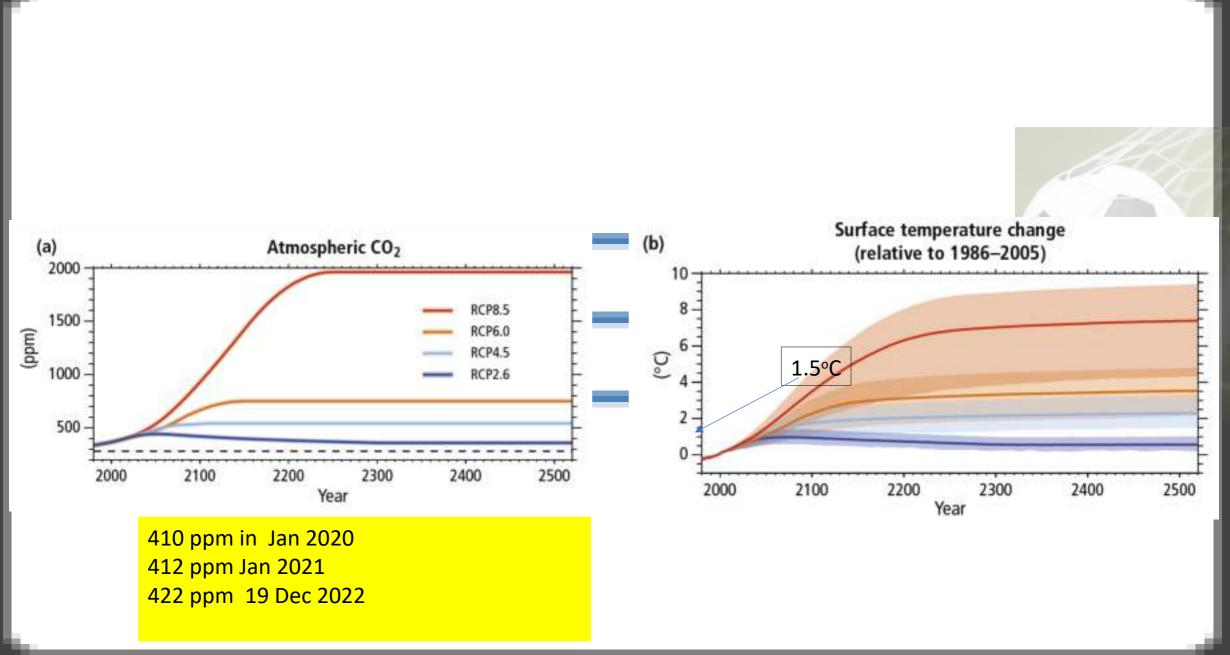
Indian Chemical News: ChemConnect 2023

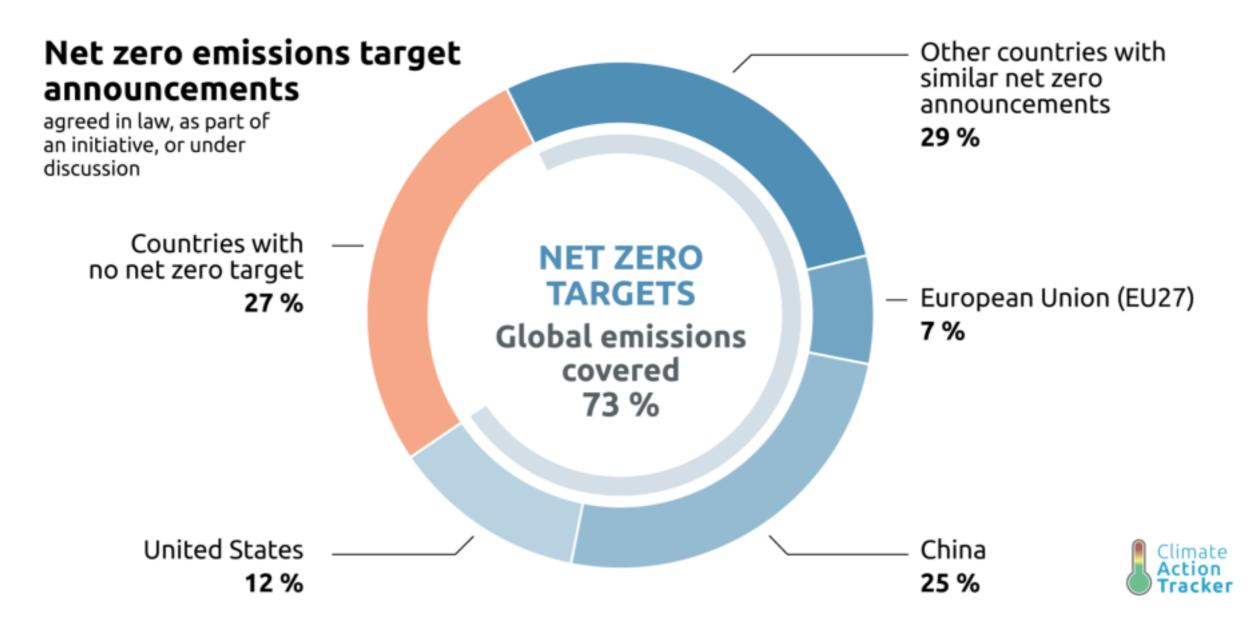
October 13, 2023

Sustainable Business









Environment, Social, and Governance Reporting



Climate change strategy, Biodiversity, Water efficiency, Energy efficiency, Carbon intensity, Enviromental management system Equal opportunities, Freedom of association, Health and safety, Human rights, Customer & products resposibility, Child labour Business ethics,

Compliance, Board independence, Executive compensation, Shareholder democracy

How to integrate ESG priorities ton the Organizations Value to Chain Model

Environmental

Low-carbon fuels

Greenhouse gas (GHG) emissions

Energy efficiency

Environmental management systems Biodiversity efforts Climate risk Water management

Recycling processes Emergency preparedness



Health and safety Working conditions Employee benefits Diversity and inclusion Human rights Impact on local communities

Local economic development



Governance

Ethical standards

Board diversity and governance

Corporate governance and policies

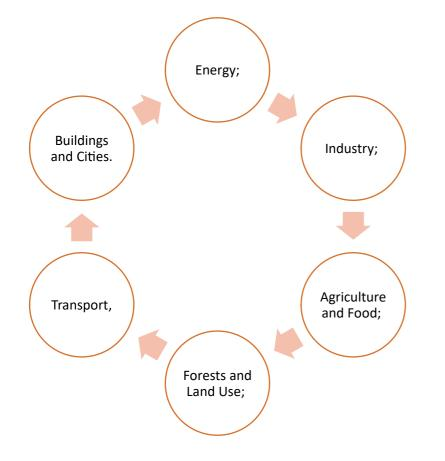
Stakeholder engagement


Shareholder rights

Pay for performance

Political engagement

Decarbonization Sectors: UNEP





Prof. G.D. Y<mark>adav, ICT Mumbai</mark>

Decarbonization in Shipping industry -

- The shipping industry is probably the most challenging sectors to decarbonize—faces growing calls by shareholders, regulators, customers, and other stakeholders.
- CEOs must look at businesses from sustainability and zero emission points of view.
- Financial institute must ask for sustainability reports for any new project in all sectors.





- Shipping produces just 2.2% of the world's GHG emissions, and contributes less than 15% of global transport's GHG emissions.
- Agriculture emits a share of over 20% according to FAOSTAT, energy almost 40 %.
- Marine pollution in the form of oil spills has been drastically reduced in the past 15 years despite the massive growth in seaborne trade.

6 ways to reduce Shipping emissions

Using cleaner fuels such as LNG

Slow steaming and route optimization will consume less fuel Using renewable energy

> Modifying parts of the ship to increase energy efficiency

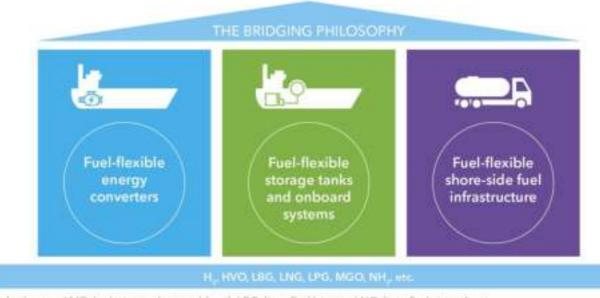
Utilizing batterystored energy

Avoiding empty container repositioning

Use of Alternative Fuels

- Avoiding empty shipping repositioning can reduce shipping emissions.
- Shipping produces 940 million tonnes of CO2 annually, which is 2.5% of global GHG.
- IMO has drafted a framework to reduce GHG emissions called Initial IMO GHG Strategy.
- EEDI promotes the use of energy-efficient engines and equipment.
- How to avoid empty shipping repositioning with Change.



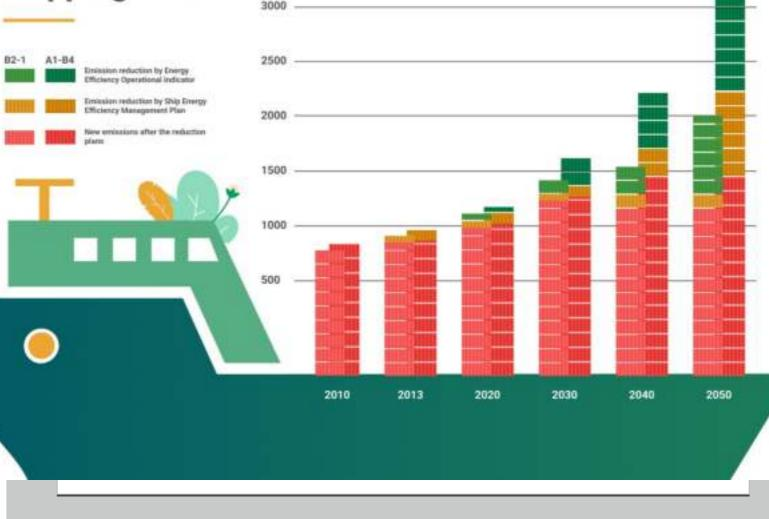


H_p hydrogen: HVO, hydrotreated vegetable oil; LBG, liquefied biogas; LNG, liquefied natural gas LPG, liquefied petroleum gas; MGO, marine gas oil; NH_p ammonia

GHG from Shipping Industry

 International shipping accounts for about 2.5% of all global greenhouse gas emissions, according to the U.N. international maritime organisation.

Projected annual CO2 emissions from the shipping sector



GHG in Shipping Industry

- More than 90,000 ships account for the burning of nearly 2 billion barrels of the heaviest fuel oil.
- The most-significant reductions come with a fuel switch to low sulfur content.
- According toInternational Maritime Organization's 2020 regulation, only 0.5% sulfur can be used in commercial ship fuel globally. This sulfur cap will reduce the emission of sulfur dioxide (SO2).
- Liquified-natural gas (LNG) as one of the green fuels. Unfortunately, it's not as green as one hoped for.
- Hydrogen driven ships and biofuels



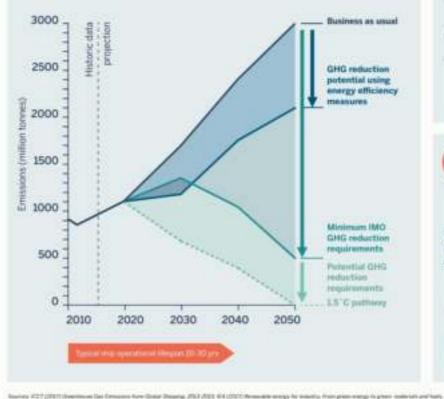


How can shipping decarbonise?



Pathways for international shipping emissions

he International Maritime Organization (IMO) has committed to reducing greenhouse gas (GHG) emissions from international shipping by at least 50% by 2050 (compared to 2008 emissions), with a strong emphasis on reaching zero emissions.

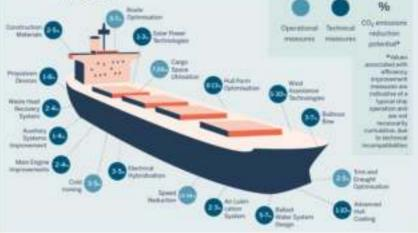


Efficiency measures

2

3

Some of the needed emissions reductions can be achieved immediately using technical and operational energy efficiency measures.



Renewable energy potential

Efficiency gains alone can't achieve the IMO's GHG reduction targets. A transition to zero-carbon fuels and electricity from renewable energy resources is needed.

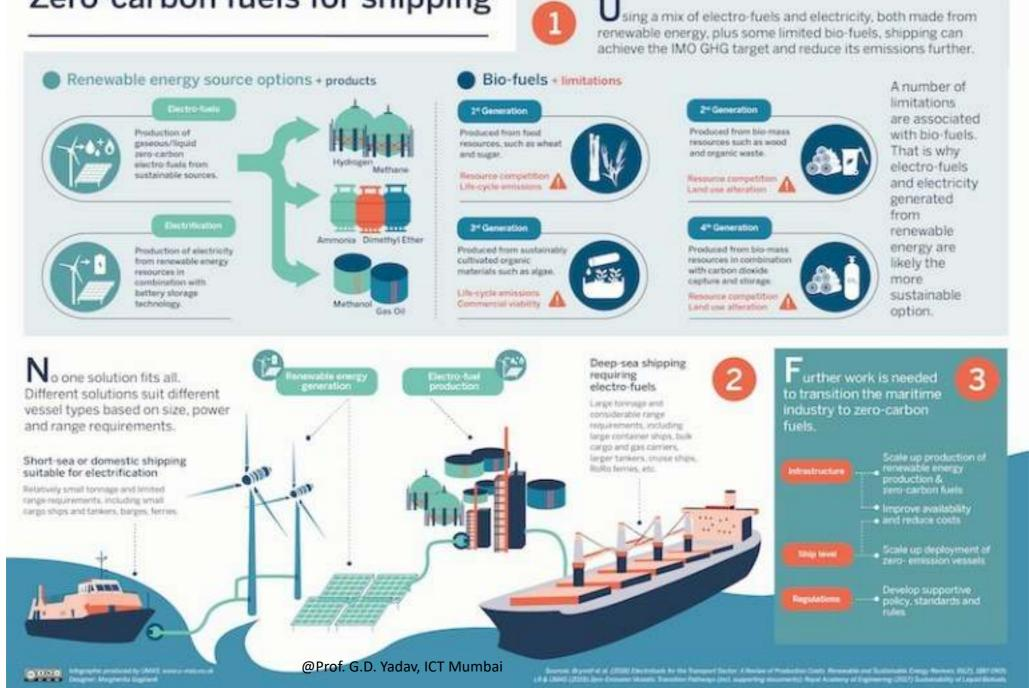
International shipping will need approximately 20-40EJ of energy a year. For example, this is about 2.5-5% of South America's total renewable energy potential or 0.4-0.7% of that of Africa.



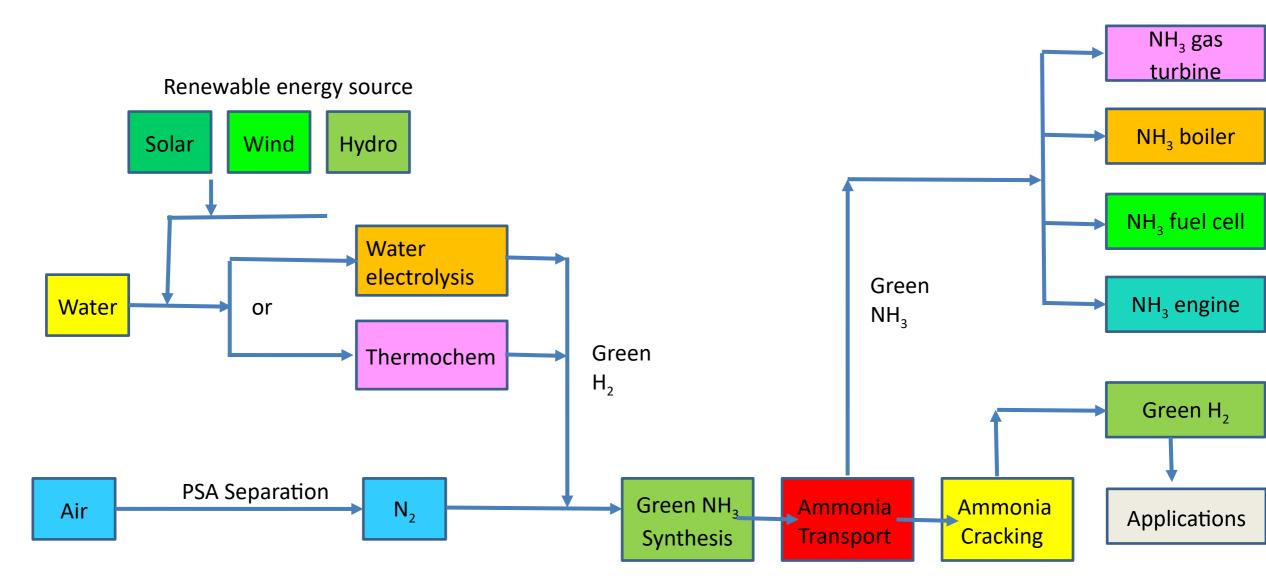
MC 2000 The WO DO Day, 2014 WO 2000 Inter M Directory in Baseline of DMC Dimension from Day, SMM (2000) COL antisane form researched styles. Retelline starting styles and two executivity of the Common from Day, SMM (2000) COL antisane form researched styles.

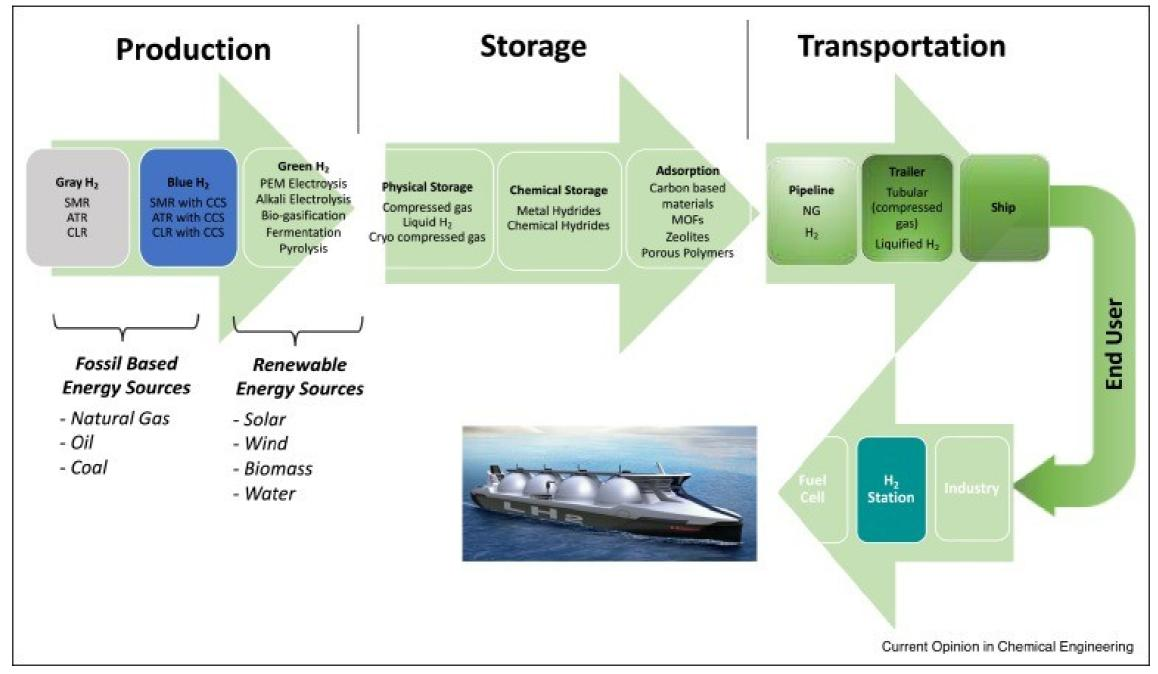
Integrate proton by URI and PERSON PROVIDER

Zero-carbon fuels for shipping

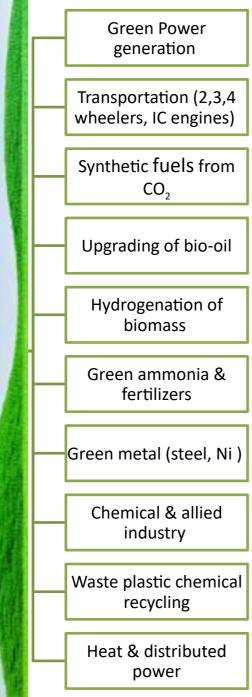


Synthesis and applications of green ammonia

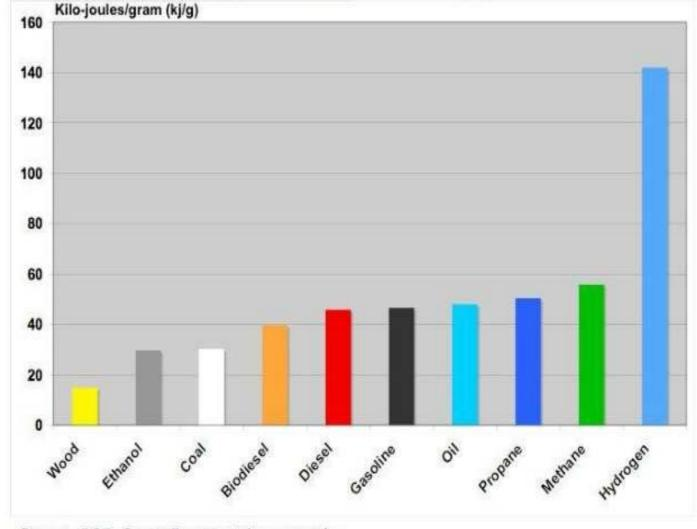








Specific Energy



Source: DOE, Green Econometrics research

The Hydrogen-fuelled container feeder vessel



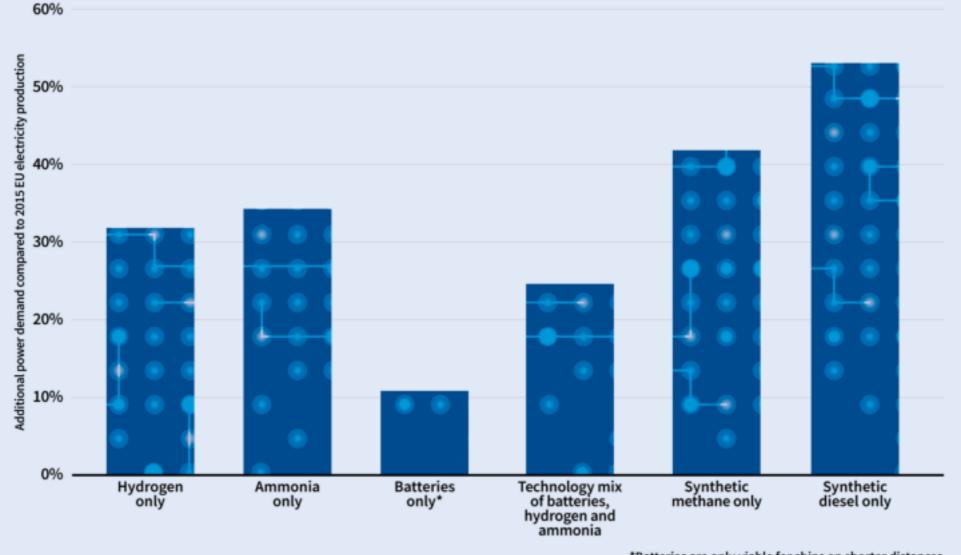
The new container feeder vessel targets traditional trades.

- full open-top 1000 TEU intake with 150 reefer slots, 700 TEU @14t
- service speed of 15 knots

The new container feeder vessel runs on liquid Hydrogen.

- two power generation rooms, forward and aft
- 5 MW fuel cell systems, with 3 MWh battery systems to provide peak power
- multiple type C tanks with 920 m³ to hold liquid Hydrogen for a ten-day roundtrip

What's the most efficient way to power European shipping over short and long voyages?



Scope 3 emissions

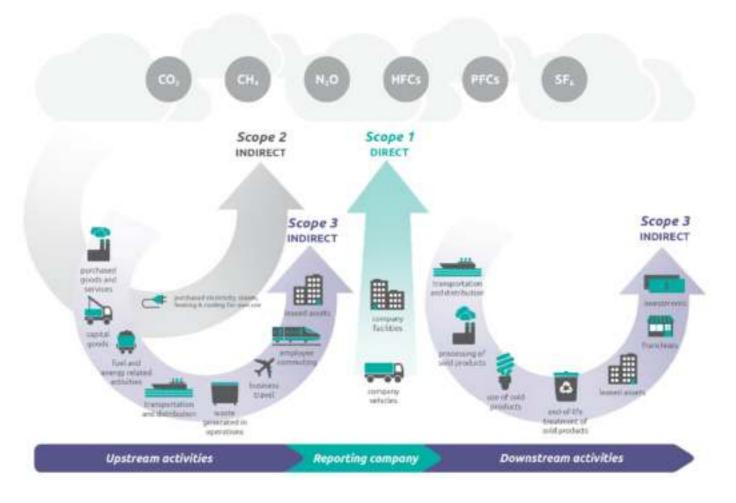
- Scope 3 emissions, also known as value chain emissions, are indirect GHG emissions both upstream and downstream of an organisation's main operations.
- This usually means all of the emissions a company is responsible for outside of its own operations—from the goods it purchases to the disposal of the products it sells.
- It is often the case that scope 3 emissions are by far the largest proportion of an organisations' carbon footprint. However, they are also the area over which businesses have the least control and have the most difficulty quantifying.



The environmental case for measuring scope 3

With time running out to make the drastic global emissions cuts required under the Paris Agreement, scope 3 offers an opportunity to drive rapid environmental engagement through supply chains, global and local businesses, local and national governments and consumers. Whilst reducing the emissions associated with the organisation's operational or equity boundary ensures that its own sustainability performance improves, tackling scope 3 requires engaging with many other businesses and stakeholders throughout the value chain.

Scope 3 Emissions



Net Zero

Net zero equation – It is not a single equation but a sum of many equations like labour skills, demand supply of goods and energy, economic development inclusive of growth.

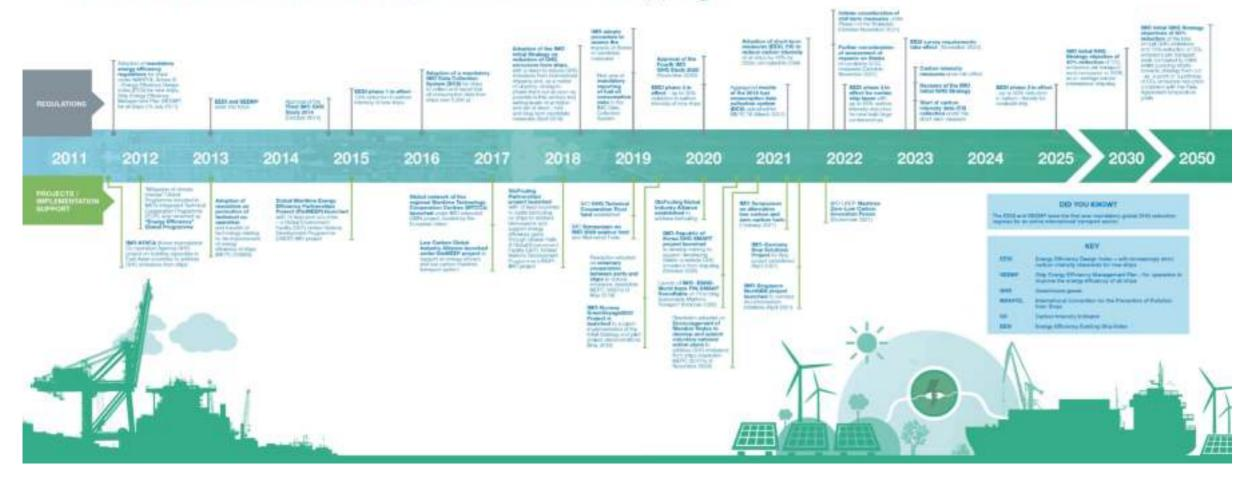
Many countries are in the race to be Net Zero by year 2050.

Is there a standard way to measure CO2 and GHG emissions? And which Governing body will verify these norms?

IDCC Mathadalaay for Graanhauca Gas Invantarias

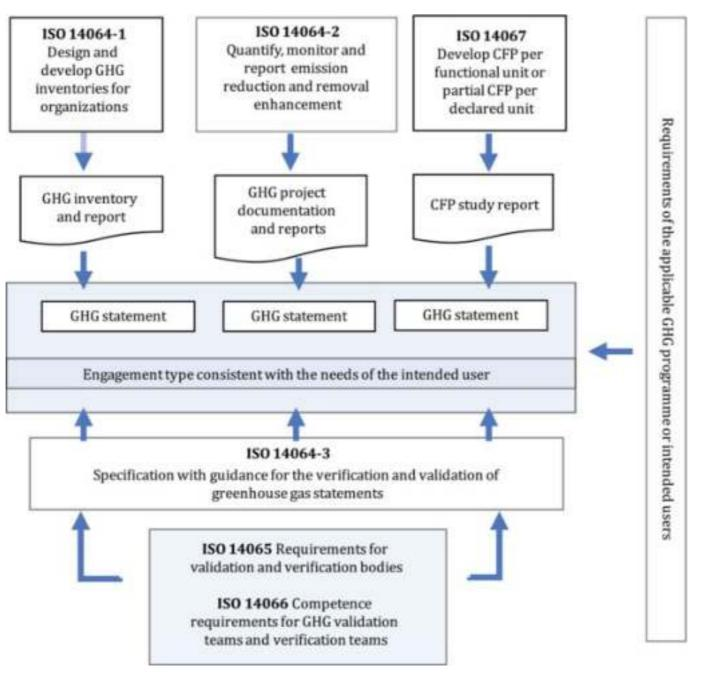
Addressing climate change

A decade of action to cut GHG emissions from shipping



ISO 14064

- **ISO 14064** is an international standard for quantifying and reporting greenhouse gas emissions.
- Part 1 guides development of a GHG inventory that can be compared to other inventories of other organizations regardless of sector or national origin.
- Part 3 establishes a process for verifying GHG inventory reports.



@Prof. G.D. Yadav, ICT Mumbai

How do countries calculate their emissions?

Countries report their emissions through what is known as a 'bottom up' approach, where national emissions are estimated by combining data on types of activity with the emissions typically produced by those activities. So, if one know how much carbon dioxide steelmaking produces, and how much steel is produced in that country, the total quantity of emissions from the steel sector can be estimated.

e.g. 2.38 tons CO2/ton steel

Conclusion

- It is possible to decarbonize any industry if the targets are set and technologies developed accordingly.
- GH2 and GNH3 can help the shipping industry.